### Description:

- Raised metal planter edging with integrated benches.

# Supplier:

- Logic Bespoke [www.logic-bespoke.com]

## Model:

'Stapel' raised planter edging (600mm height), using Velox foundation-free fixing system.

Seating: Integrated 'Squared' seating by Velox

### **Dimensions:** Varies refer to GA's

#### Materials:

- Planter edging: Mild Steel

### Finish:

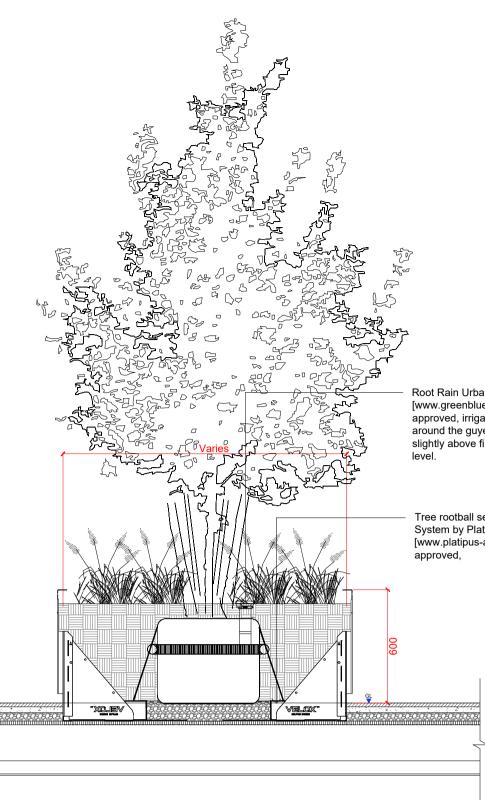
Planter edging: Galvanised and powder coated [COLOUR TBC]

#### Form:

- Shadow gap to base of edging.
- Stuctural support fins to be included at appropriate centers to support planter.

### Shop Drawings:

- These drawings represent design intent. All metalwork should be prefabricated off site. Shop drawings to be provided for landscape architect approval prior to order and fabrication. Shop drawings must verify structural viability of design.



Typical section tee planting




# **Raised Planter**

Scale: 1:20

ı	Public Spaces or Equal approved Jnit 1a Southern Cross Business Park Bray, Wicklow, Ireland
Tel:	+353 1 2864995/6
Free UK. No	. : 0808 1011590
Email:	sales@publicspaces.eu
Product:	DAE Montseny double bench (or equal approved)
Dimensions:	1500mm wide x 575mm deep x 830mm high
Materials:	FSC® Certified Tropical Wood and oil-treated.
	Cast aluminium oven-coated in Forge Black.
	Fastening screws made of stainless steel.
Slats:	EFSC <sup>®</sup> Certified Tropical Wood.
	Finger jointed according to EN 408.
	Size: 90mm x 30mm slats
	One-coat oil finish
Frame:	Steel
Finish:	Frame Powder coated Graphite grey, RAL7024
Fixing:	Anchored to ground with blind anchor bolts.
	Fixing to manufacturer's specification.

Foundation: Refer to manufacturer's specification.





Linear Bench

Scale: 1:20



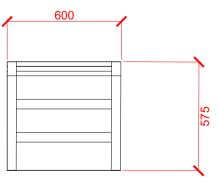
Example

Root Rain Urban by Green Blue Urban [www.greenblue.com] or similar and approved, irrigation/aeration system installed around the guyed rootball. Ensure inlet is slightly above finished surrounding ground

Tree rootball secured with Rootball Fixing System by Platipus [www.platipus-anchors.com] or similar and Squared integrated seating

Typical planter elevation with squared integrated seating

Public Spaces or Equal approved Supplier: Unit 1a Southern Cross Business Park Bray, Wicklow, Ireland Tel: +353 1 2864995/6 Free UK. No. : 0808 1011590 Email: sales@publicspaces.eu Product: DAE Montseny chair (or equal approved) Dimensions: 600mm wide x 575mm deep x 830mm high Materials: FSC® Certified Tropical Wood and oil-treated Cast aluminium oven-coated in Forge Black Fastening screws made of stainless steel. EFSC® Certified Tropical Wood. Slats: Finger jointed according to EN 408. Size: 90mm x 30mm slats One-coat oil finish Frame: Steel Finish: Frame Powder coated Graphite grey, RAL 7024 Anchored to ground with blind anchor bolts. Fixing to Fixing: manufacturer's specification. Foundation: Refer to manufacturer's specification.

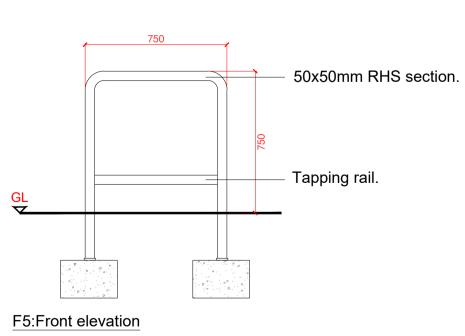




Material: 316 stainless steel Non-directional Satin polished finish Finish: Unit size: 750mm wide x 750mm tall. Refer to engineer's information. Fixing: Build up: Refer to engineer's information. Sample: 1no.

#### Note:

1. Paving to be core cut to accept stand. 2. Tapping rail and contrasting strips to be included.





F5 Cycle Stand Scale: 1:20



**F**4

sheet DT03

	naghan County Counci	I	
Clien	t 0161 696 7550 Optimi Registered address: 2nd Floor   Ou	ed Environments Ltd. R	denvironmer
EDINBUR	GH 2nd Floor   Quartermile Two   2 Liste t 0131 221 592 Unit 6   36-42 New Inn Ya t 0203 984 4022	) w optimised rd   Londo	lenvironmer on   EC2/
	optimised	<b>envire</b>	
	(	op	e
- Issue	First Issue - Issued for information Revision	nt Initial	09.08.2 Da
02 01	Issued for planning Issued for planning	nt nt	29.01.2 29.11.2
KEY	PLAN		
	Fopographical as Survey.		,,,,,,,,,,,,,,,,,,,,,,,,,,,,,,,,,,,,,,,
4. ·	prior to work commencing. This drawing must not be copied in w without prior written consent of Optim _td. Survey information is based upon asp	ised Envi	ronmen
3	Any discrepancies found between thi drawings and specifications in the co documents must be referred to the La	nstruction	
2. [	This drawing is to be read in conjunction with all other drawings and specifications. Do not scale off this drawing. Written dimensions to be taken only.		



Drawing Title DETAILS

FURNITURE

Scale Bar 0.2m 0.4m 0.6m 0.8m 1.0m Date: AUGUST 2024 Scale: 1:20@A1 Status: PLANNING By: bs Checked: nt Approved: bp Drawing Number Rev DBL-OPE-ZZ-XX-DR-L-902103 02

Computer File: P:\2022\221769\_Dublin St Nth\CAD\AUTOCAD\SHEETS